RAILROAD COMMISSION OF TEXAS

CHRISTI CRADDICK, CHAIRMAN
WAYNE CHRISTIAN, COMMISSIONER
JIM WRIGHT, COMMISSIONER

INTERNAL
OIL AND GAS DIVISION
DAVID LINDLEY
ASSISTANT DIRECTOR, FIELD OPERATIONS

MEMORANDUM

January 13, 2025

MEMORANDUM TO: Chairman Christi Craddick

Commissioner Wayne Christian Commissioner Jim Wright

FROM: David Lindley

Assistant Director, Oil and Gas Division

Field Operations

SUBJECT: Field Operations Section

Monthly Report of State Managed Well Plugging Activities

December 2024, FY 2025

Attached is the monthly report titled "State Managed Well Plugging Activities" for the Field Operations Section of the Oil and Gas Division. This report contains the following:

- 1. Monthly and cumulative performance measure summaries of the state managed well plugging activities of this Section.
- 2. Summary graphs of wells plugged, cost of wells plugged, number of salvage operations, and salvage proceeds.

The information contained in this report includes only those wells that have been physically plugged, invoiced by the plugging contractor, and approved for payment by Field Operations. Plugging operations are tracked daily to monitor the progress in meeting the FY 2025 goal of plugging 2,200 wells. As of December 31, 2024, a total of 653 wells have been physically plugged, though not all of them have yet been invoiced and approved for payment.

KCW

Attachments

David Lindley

Assistant Director, Oil and Gas Division

- Lucle

Field Operations

cc: (via email)

Wei Wang, Executive Director

Danny Sorrells, Director, Oil & Gas Division

Megan Neal, Director, Office of General Counsel-Enforcement

Paul Delaney, Internal Auditor

R.J. DeSilva, Director Communications

Jarred Shaffer, Office of the Governor

District Directors

RAILROAD COMMISSION OF TEXAS

Oil and Gas Division

Field Operations Section

Monthly State Managed Plugging Activities

December 2024

Outcome Measure: Percentage of Known Orphaned Wells Plugged with the Use of State Funds (State Managed

Plugging/Orphaned Wells).

December 0.8 % Fiscal Year-to-date 5.9 % Performance Measure Goal 20.0 %

Output Measure: Number of Orphaned Wells Plugged with the Use of State Funds.

December 73
Fiscal Year-to-date 508
Performance Measure Goal 2,200

Output Measure: Total Aggregate Plugging Depth of Wells Plugged with the Use of State Funds.

December 241,571 Fiscal Year-to-date 1,334,963 Performance Measure Goal 4,400,000

Efficiency Measure: Average Number of Days to complete a State Managed Well Plugging. From Contract Award Date

December 67.6 Fiscal Year-to-date 35.6 Performance Measure Goal 50

Explanatory Measure: Number of Orphaned Wells Approved for Plugging with the Use of State Funds.

December 146
Fiscal Year-to-date 797
Performance Measure Goal 2,000

Explanatory Measure: Number of Known Orphaned Wells in Non-compliance with the Commission's Plugging Rule.

December 8,486 Performance Measure Goal 7,000

Explanatory Measure: Number of Wells Plugged, by Operators, Without the Use of State Funds.

December 382 Fiscal Year-to-date 2,086 Performance Measure Goal 6,000

Explanatory measure: Percentage of Active Well Operators Who Have More Than 25% of Their Wells Inactive.

December 46.5 % Performance Measure Goal 48.0 %

Explanatory measure: Numbered shut-in/inactive wells.

December 154,827 Performance Measure Goal 146,000

RAILROAD COMMISSION OF TEXAS Oil Field Cleanup

Monthly State-Funded Plugging, Pollution Abatement and Salvage Activities Commissioners Report 12/01/2024 to 12/31/2024

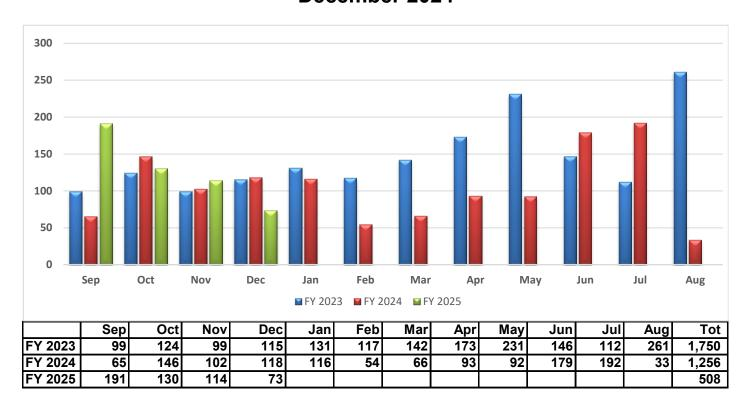
C4-4- E 1-1	DI	A -49-949
State-Funded	riugging	Activities

Total proceeds received this year

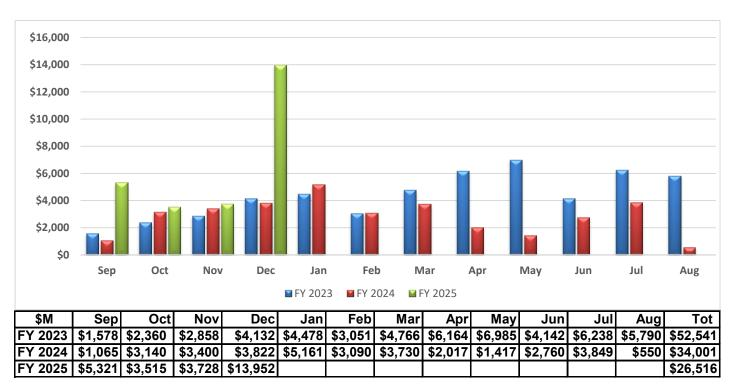
Number of wells approved for plugging this month	146
Estimated cost of approvals	\$ 2,112,670.00
Number of wells approved for this fiscal year	797
Number of approved wells remaining to plug	3431
Estimated cost to plug remaining approvals	\$ 160,533,221.64
Number of pluggings completed this month	73
Total cost to plug wells completed this month	\$ 13,952,404.23
Number of pluggings completed this fiscal year	508
Cost of pluggings completed this fiscal year	\$ 26,516,488.82
Pollution Abatement Activities	
Number of pollution abatements approved this month	4
Estimated cost of approvals	\$ 88,028.85
Number of pollution abatements approved for this fiscal year	17
Number of pollution abatements remaining	82
Estimated cost to pollution abatements remaining	\$ 897,988.85
Number of pollution abatements completed this month	2
Total cost of pollution abatements completed this month	\$ 5,802,022.71
Number of pollution abatements completed this fiscal year	22
Cost of pollution abatements completed this fiscal year	\$ 7,809,824.70
Salvage Activities	
Number of salvage activities completed this month	27
Total proceeds received this month	\$ 62,239.34
Number of salvage activities completed this fiscal year	150

\$ 534,181.00

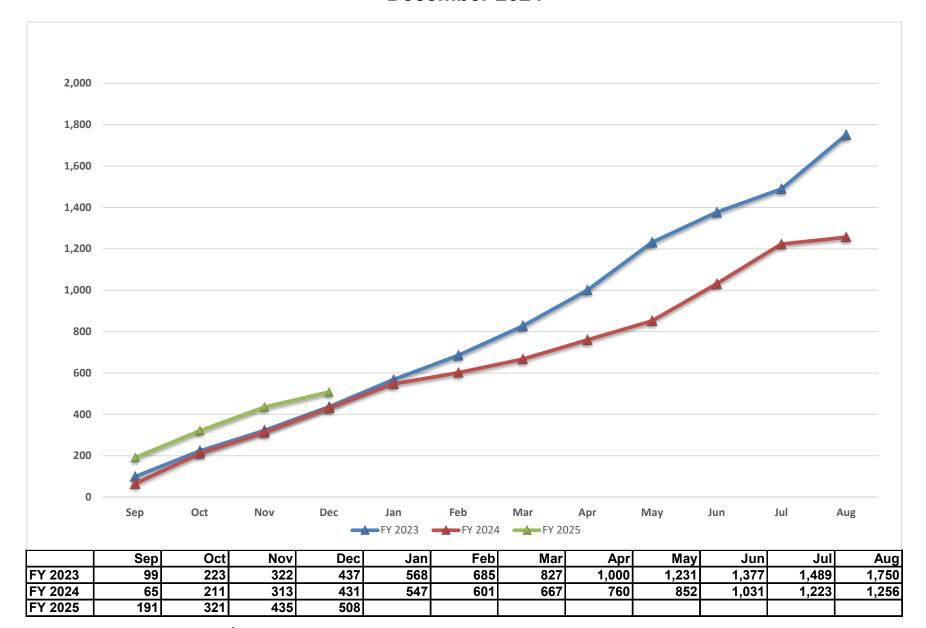
State Managed Well Plugging Program Monthly Wells Plugged December 2024



State Managed Well Plugging Program Monthly Cost of Wells Plugged December 2024

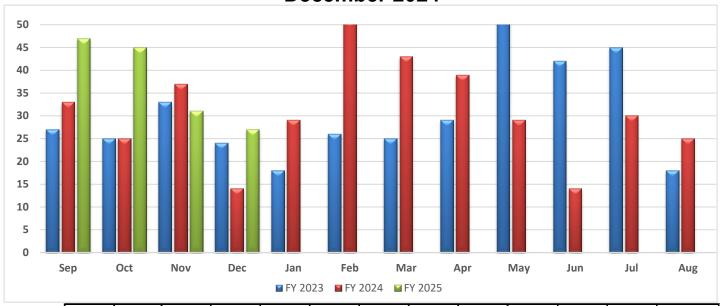


State Managed Well Plugging Program Cumulative Wells Plugged December 2024



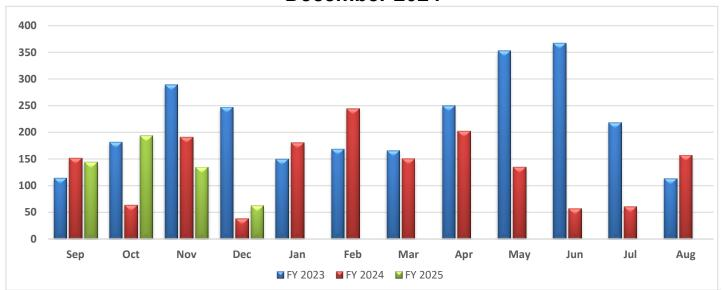
Page 4

State Managed Well Plugging Program Monthly Salvage Operations December 2024



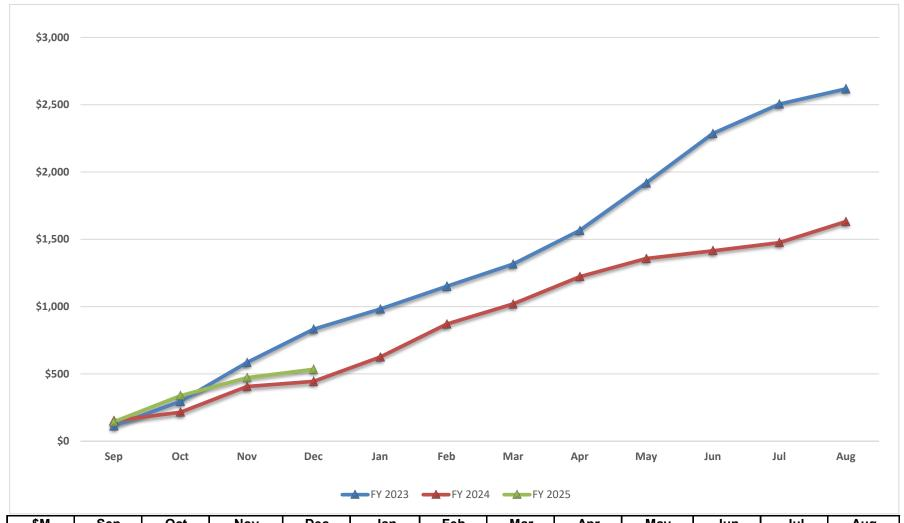
	Sep	Oct	Nov	Dec	Jan	Feb	Mar	Apr	May	Jun	Jul	Aug	Tot
FY 2023	27	25	33	24	18	26	25	29	52	42	45	18	364
FY 2024	33	25	37	14	29	51	43	39	29	14	30	25	369
FY 2025	47	45	31	27									150

State Managed Well Plugging Program Monthly Salvage Proceeds December 2024



\$M	Sep	Oct	Nov	Dec	Jan	Feb	Mar	Apr	May	Jun	Jul	Aug	Tot
FY 2023	\$114	\$182	\$289	\$247	\$150	\$169	\$166	\$250	\$353	\$367	\$218	\$114	\$2,617
FY 2024	\$152	\$63	\$191	\$39	\$181	\$245	\$151	\$202	\$135	\$57	\$61	\$157	\$1,632
FY 2025	\$144	\$193	\$134	\$62									\$534

State Managed Well Plugging Program Cumulative Salvage Proceeds December 2024



\$M	Sep	Oct	Nov	Dec	Jan	Feb	Mar	Apr	May	Jun	Jul	Aug
FY 2023	\$114	\$296	\$585	\$832	\$982	\$1,150	\$1,316	\$1,566	\$1,919	\$2,286	\$2,504	\$2,618
FY 2024	\$152	\$215	\$406	\$444	\$625	\$870	\$1,020	\$1,222	\$1,357	\$1,414	\$1,475	\$1,632
FY 2025	\$144	\$338	\$472	\$534								

Page 6